



**SKU# 214349,214350** OVERALL DIMENSIONS 15.74 in L x 12.2 in W x 7.08 in H 40 cm L x 31 cm W x 18 cm H **BASEBOARD DIMENSIONS** 15.74 in L x 12.2 in W 40 cm L x 31 cm W

## CAT SCRATCHER INSTRUCTION MANUAL

ASSEMBLY INSTRUCTIONS

## PLEASE READ AND FOLLOW ALL WARNINGS AND INSTRUCTIONS TO AVOID PET INJURY OR PROPERTY DAMAGES.

 $\cdot$  Keep all tools and instructions in a safe place for future reference.

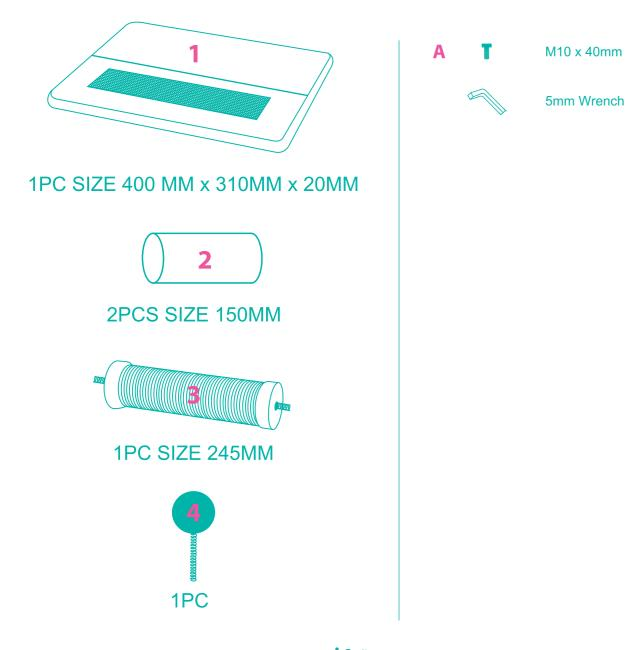
- · Follow the instructions carefully and make sure you've completed each step.
- This cat scratcher is intended for cat use only, please keep children away.
- · Keep all small parts away from children / pets to avoid choking hazards.
- $\cdot$  Never climb, rock, shake, step or hang on the cat tree.
- Place your cat scratcher indoors, away from direct sunlight or damp areas.
- $\cdot$  Cat scratcher should be placed on a flat, level surface for stability.
- $\cdot$  Check your cat scratcher often for loose screws or parts that might need re-tightening.
- · If your cat scratcher gets torn or damaged, please discard it.
- · The product photo may vary slightly from your fully assembled cat scratcher as this product is continually being enhanced.

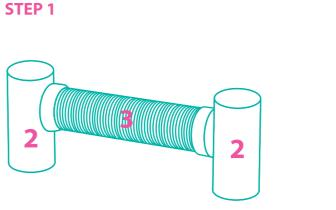
## **CLEANING INSTRUCTIONS**

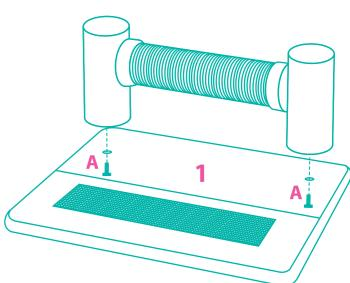
Spot clean stains and vacuum fur (using small handheld or attachment) when necessary.

## COMPONENTS

Prior to assembly, be sure to identify and sort all components shown below.







**STEP 2** 

STEP 3

2PCS

1PC

