



Outdoor Wicker Dog House & Bed Product Manual

sku#356073

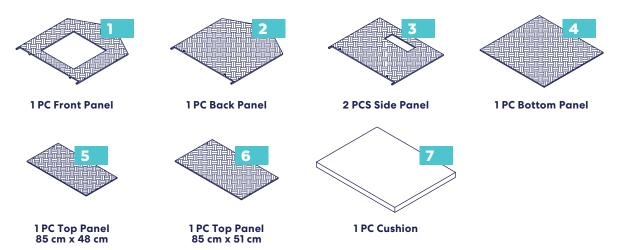
87 cm L x 85.5 cm W x 87 cm H 34.25 inches L x 33.66 inches W x 34.25 inches H

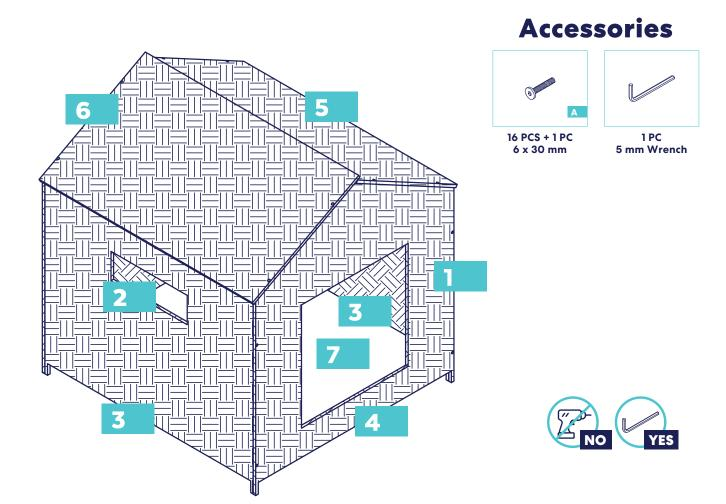




Parts Included

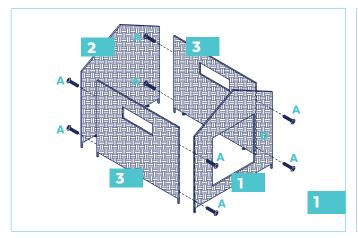
Prior to assembly, please be sure to identify and sort all parts shown below.





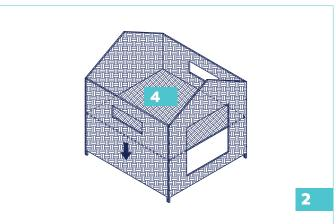


Please Read Through All Instructions Before Starting

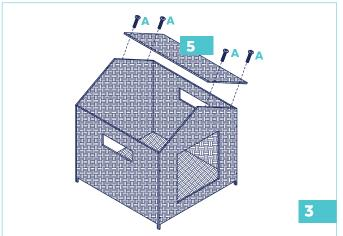


Step 1.

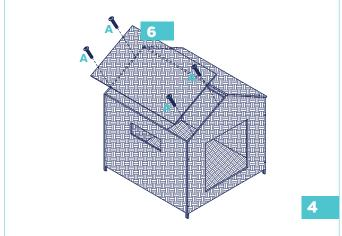
For easier assembly, loosely attach the bolts to the panels, insert the bottom base in Step 2, then fully tighten.



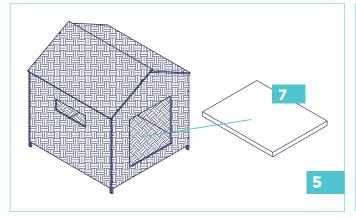
Step 2.



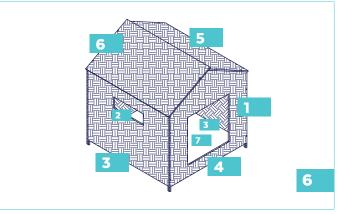
Step 3.



Step 4.



Step 5.



FINISHED ASSEMBLY

Warning & Cautions

Please read and follow all warnings and instructions to avoid pet injury or property damage.

This is not a toy, not for use with children.

For dog use only.

Should only be operated by a responsible adult.

Keep all tools and instructions in a safe place for future reference.

Follow the instructions carefully and make sure you've completed each step.

Keep all small parts away from children / pets to avoid choking hazards.

Pet beds should be placed on a flat level surface.

Check your pet bed often for loose screws or parts that might need re-tightening.

If your pet bed gets torn or damaged, please discard it.

The product photo may vary slightly from your fully assembled pet bed as this product is continually being enhanced.

Cleaning & Instructions

Spot clean with a damp cloth.

Questions?

Call our friendly customer service anytime. We're here 24/7 at 1.800.672.4399

