

User Manual





Model Number: CW12G0508

CW12H0509







Dear Customer,

Thank you for your purchase.

COZIWOW is committed to providing affordable high-quality pet products worldwide.

We take your pet's needs and well-being as the greatest mission.

We are proud to make a difference in thousands of pets' life.

When you receive the product, please make sure that all the parts are intact.

Then please browse the entire installation manual before assembly.

If problems occur unsatisfactorily as follows:

a. The outer box is damaged.

b.The product is damaged / bent / cracked while you open the box.

c. The parts / accessories / assembly tools are missing.

d.The product is hard to assemble.

e.The instructions are not clear and can not be referred to.

f.The product has functional problems.

g.Other aspects that you are not satisfied with.

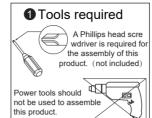
Please do not hesitate to contact us for help (Be sure to mark the **SKU NUMBER**, e.g., CW91S0320, and the **TRACKING NUMBER**).

Our COZIWOW team with factory direct after-sales service will reply within 24 hours and will do our best to resolve the problem for you. Our services are available at any time.

Sincerely, COZIWOW Team

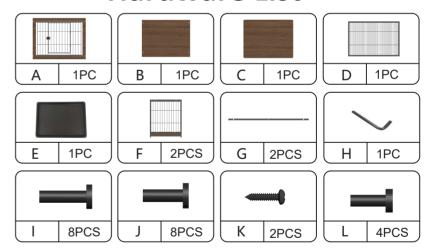


You need





Hardware List



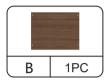


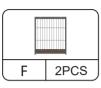


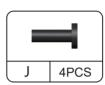
PRODUCT ASSEMBLY

• Check the package contents before getting started!

STEP 1

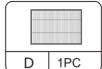


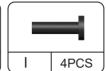


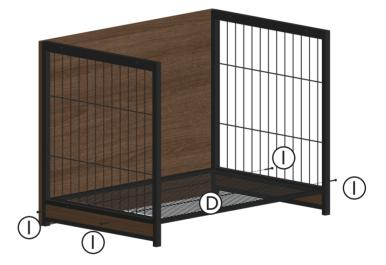


PRODUCT ASSEMBLY

STEP 2





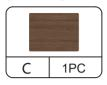


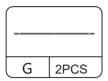




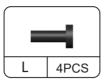
PRODUCT ASSEMBLY


STEP 3



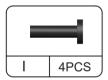








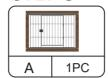
STEP 4





PRODUCT ASSEMBLY

STEP 5







STEP 6



